
Beginner's Guide to the Cricut Joy: Unleash Your Creativity with Tips, Tricks, and Amazing Projects

Are you ready to unleash your creativity with the Cricut Joy? This amazing cutting machine is perfect for beginners, and it's a great way to get started with crafting. With the Cricut Joy, you can create custom projects for your home, office, or even your business. In this beginner's guide, we'll teach you everything you need to know to get started with the Cricut Joy, from choosing materials to creating your own designs. We'll also share some of our favorite tips and tricks to help you get the most out of your Cricut Joy.



Cricut Joy: A Beginner's Guide to Getting Started with the Cricut JOY + Tips, Tricks and Amazing DIY Project

Ideas by Valerie Bothell

★★★★★ 4.2 out of 5
Language : English
File size : 15910 KB
Text-to-Speech : Enabled
Screen Reader : Supported
Enhanced typesetting : Enabled

Print length : 111 pages
Lending : Enabled



What is the Cricut Joy?

The Cricut Joy is a compact and portable cutting machine that's perfect for beginners. It's easy to use and doesn't require any special skills or tools.

The Cricut Joy can cut a variety of materials, including paper, cardstock, vinyl, and even fabric. It's also compatible with a wide range of Cricut cartridges and digital designs.

What can you make with the Cricut Joy?

With the Cricut Joy, you can create a wide variety of projects, including:

- Custom cards and invitations
- Home décor items, such as wall art, pillows, and curtains
- Personalized gifts, such as mugs, t-shirts, and tote bags
- Office supplies, such as labels, folders, and notepads
- Craft projects, such as jewelry, scrapbook pages, and paper flowers

How to get started with the Cricut Joy

Getting started with the Cricut Joy is easy. Here's what you need to do:

- 1. Free Download a Cricut Joy machine and the materials you want to cut.
- 2. Download the Cricut Joy app on your smartphone or tablet.
- 3. Connect your Cricut Joy machine to your device via Bluetooth.
- 4. Choose a design from the Cricut Joy app or upload your own design.
- 5. Load your material into the Cricut Joy machine and press the "Cut" button.

Tips and tricks for using the Cricut Joy

Here are a few tips and tricks to help you get the most out of your Cricut Joy:

- Always use a sharp blade. A dull blade will tear your material and produce poor-quality cuts.
- Use the correct cutting mat for your material. The wrong cutting mat can damage your material or your Cricut Joy machine.
- Secure your material to the cutting mat with masking tape. This will help prevent your material from shifting during cutting.
- Test your cuts on a scrap piece of material before cutting your final project.
- Be patient. The Cricut Joy is a precise machine, but it takes time to cut complex designs.

Amazing projects you can make with the Cricut Joy

Now that you know the basics of how to use the Cricut Joy, it's time to get started on some amazing projects. Here are a few ideas to get you started:

- Create a custom card for a special occasion.
- Make a personalized gift, such as a mug or t-shirt.
- Decorate your home with custom wall art or curtains.
- Create a scrapbook page to document your memories.
- Make a paper flower bouquet for a special event.


The possibilities are endless with the Cricut Joy. So get creative and have fun!

Where to buy the Cricut Joy

You can Free Download the Cricut Joy from a variety of retailers, including Cricut.com, Our Book Library.com, and Walmart.com. The Cricut Joy is also available at many craft stores.

The Cricut Joy is a great way to get started with crafting. It's easy to use, affordable, and can be used to create a wide variety of projects. With our tips and tricks, you'll be able to make amazing projects in no time!

So what are you waiting for? Get started with the Cricut Joy today and unleash your creativity!



Cricut Joy: A Beginner's Guide to Getting Started with the Cricut JOY + Tips, Tricks and Amazing DIY Project

Ideas by Valerie Bothell


Language : English
File size : 15910 KB
Text-to-Speech : Enabled
Screen Reader : Supported
Enhanced typesetting : Enabled
Print length : 111 pages
Lending : Enabled





Intelligent Video Surveillance Systems: The Ultimate Guide to Al-Powered Security

In a world where security is paramount, the advent of Intelligent Video Surveillance Systems (IVSS) marks a transformative leap forward....



The Origins of the Modern World: A Journey to the Roots of Our Civilization

Embark on an Extraordinary Literary Expedition to Discover the Genesis of Our Global Landscape Prepare to be captivated by "The Origins of the Modern...